# HSBI

Hochschule Bielefeld

University of Applied Sciences and Arts



## B.Eng. Industrial Engineering & B.Eng. Industrial Engineering (work-integrated)

Information Event on the New English-Taught Degree Programmes Faculty of Engineering and Mathematics International Office 11 March 2024



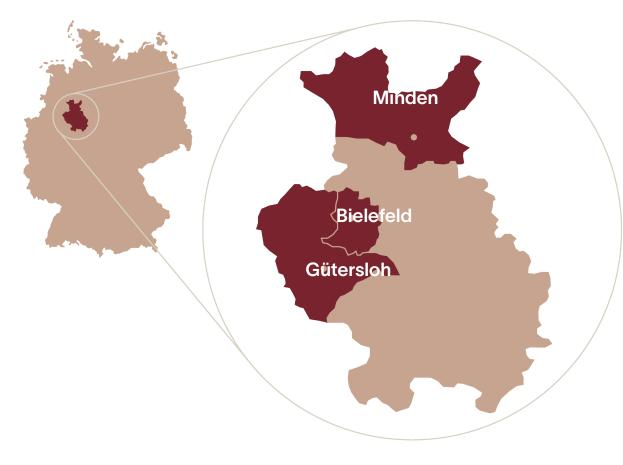
## CONTENTS

- 1. About Hochschule Bielefeld (HSBI)
- B.Eng. Industrial Engineering
  & B.Eng. Industrial Engineering (work-integrated)
- 3. Application Process for Applicants with Certificates from Abroad



### **3 CAMPUS IN THE REGION**

Situated in on of Germany's strongest economic regions: 2.06 million inhabitants, 150,000 companies, €75 billion GDP

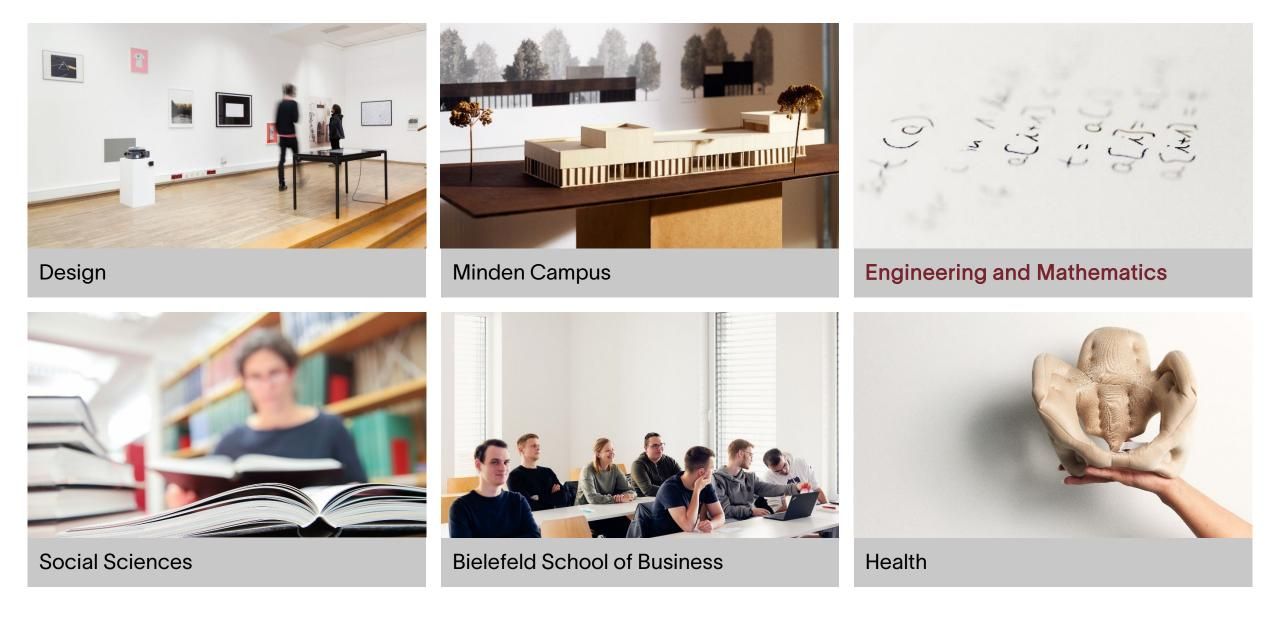


**HSBI** campus

- Campus Bielefeld: 8,311 students
- Campus Minden: 1,658 students
- Campus Gütersloh: 566 students
- Campus Gütersloh → a 10 minutes train ride away from Bielefeld



**6 FACULTIES** 



#### HSBIBI HOCHSCHUE Bielefeld University of Applied Science and Arts

# **CAMPUS GÜTERSLOH**


- Since 2010
- 566 students
- 5 work-integrated Bachelor programmes
  Industrial Engineering (English)
  Industrial Engineering (German)
  Mechatronics (German)
  Digital Technologies (German)
  Software Engineering (German)
- 2 buildings: "Track 13" and Schulstraße
- Center for Applied Data Science (CfADS) with research projects



## 8 REASONS FOR STUDYING AT HSBI


HSBI University of Applied Sciences and Arts

- 1. Practical relevance HSBI maintains close contacts with the local industry
- 2. High level of satisfaction among students (2019 student survey: 80%)
- **3.** Support offers All kinds of advice before and during your studies
- **4. Range of different study formats:** full-time, *work-integrated*, part-time...





- 5. Career prospects most graduates find a job in which they are satisfied within 3 months (2019 survey, 71%)
- 6. The location The East Westphalia-Lippe region is one of the economically strongest regions in Germany
- 7. Get to know the world over 150 partner universities in 50 countries
- 8. Bielefeld is a safe city Bielefeld is the second safest city in Germany (2022, Alianz)





# BIELEFELD

- **344,000 inhabitants (dec/2022)**
- Landmark: Sparrenburg (built around 1240)
- Places of interest: Botanical Garden, Olderdissen Zoo, Dr. Oetker world...
- Events: Bielefeld night views, wine market, Leineweber market (city festival), Theater Bielefeld, DSC Arminia Bielefeld...



© Bielefeld Marketing GmbH



# GÜTERSLOH

105,000 inhabitants (dec/2022)

- The city park and botanical garden are part of the European Garden Network
- Events: Ling Night of Art, open-air concerts during the Gütersloh summer festival, street food festival, Michaelis week (city festival), sound garden...



© Daniel Brockpähler - Eigenes Werk, CC BY-SA 3.0, https://commons.wikimedia.org/w/index.php?curid=15213468



# GÜTERSLOH – THE SILICON VALLEY OF INDUSTRIAL AUTOMATION



- Globally operating companies like Miele, Claas, Beckhoff Automation, Storck ...
- Gütersloh also features more than 5000 predominantly family-run medium-sized companies from a wide range of areas
  - ➔ Great job opportunities after graduation

© Miele: https://www.miele.de/c/miele-experience-center-guetersloh-701.htm



# STUDENT DORMS MORGENBREEDE, BIELEFELD (EXAMPLE)









Photos: HSBI



# STUDENT DORMS STENNER STRASSE, BIELEFELD (EXAMPLE)




Photos: HSBI



# LEISURE TIME ACTIVITIES





### **Sports**

Courses and activities (in cooperation with Bielefeld University)

### Sports programme

https://www.uni-bielefeld.de/einrichtungen/hochschulsport/sportprogramm/ (only in German available)





Photos: University of Bielefeld

## 2. B.ENG. INDUSTRIAL ENGINEERING & B.ENG. INDUSTRIAL ENGINEERING (WORK-INTEGRATED) SYNOPSIS

- Taught in English
- Degree: B. Eng.

HSBI

- Possible either full-time (INE) or work-integrated (PIE employment in company)
- Duration: 7 semesters (180 ECTS)
- Location: Campus Gütersloh (near Bielefeld, Federal State of North Rhine-Westphalia)
- Costs: no tuition fee, administrative semester fee of approx.
  300 Euro
- Admission requirements:
  - INE: High school degree + B2 level in English\*
  - PIE: additionally work contract with company for 7 semesters (condition for companies – cooperation agreement with HSBI)

\* more details on the application documents to be submitted will follow shortly



# BACHELOR "INDUSTRIAL ENGINEERING"

### CONTENTS

Hochschule

University of Applied Sciences

HS'Bi

- I Technology "Made in Germany"
  - Mechanical Engineering,
  - Electrical Engineering,
  - Industrial process & control, Engineering,
  - Programming...
- Business Administration
- Interdisciplinary topics
  - I Climate change,
  - Sustainability,
  - Digitalization,
  - Diversity,
  - Globalization...













# BACHELOR "INDUSTRIAL ENGINEERING" PROFESSIONAL FIELDS

Interface between technology and business administration - INTERDISCIPLINARITY
 Future occupation in various areas:

- Purchasing
- Production planning and control
- Logistics
- Quality Management
- Project Management
- Sales







# STUDY PLAN (INE/PIE)

1. Semester	2. Semester	3. Semester	4. Semester	5. Semester	6. Semester	7. Semester
Principles of Economics	Accounting and Finance	Basics of Mechanical Design	Cost and Investment Accounting	Controlling	Marketing and Technical Sales	Human Resources Management
Introduction to German Culture & Language (for international students)	Procurement, Production & Logistics	Fundamentals of Electrical Engineering	Lean Production & Industrial Engineering	Industrial Automation Technology	Control Technology	Industrial Communication
Intercultural Commu- nication (for German- speaking students)	Physics	Engineering Mechanics – Statics and Strength of Materials		Materials Engineering	Microcontroller Programming	
Basics of Programming		Databases	Business Process Modelling and IT Systems	Production Planning and Control	Supply Chain Management	Quality Management
Mathematics I	Mathematics II	Statistics	Operations Research			Bachelor Thesis
Future Technologies & Sustainability	Innovation & Project Management		Project 1 / work- related module 1	Project 2 /work- related module 2	Internship / work- related module 3	

Legend: Engineering, Business, Maths, computer science, interdisciplinary modules

# **BACHELOR "INDUSTRIAL ENGINEERING"**


### What does workintegrated mean?

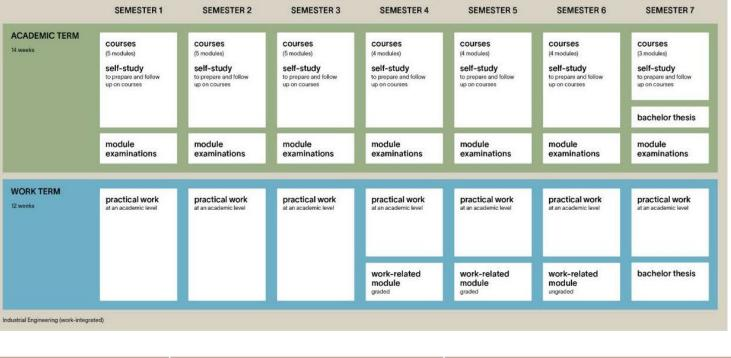
Hochschule

Bielefeld University of Applied Sciences

HS'B'

#### SEMESTER





Semester	Theory phase / lecture period	Practical phase (in the company) / semester break
Fall term	End of September until beginning of January	Middle of January until end of March
Spring term	Beginning of April until middle of July	End of July until middle of September



## COOPERATION COMPANIES





# 3. APPLICATION PROCESS FOR APPLICANTS WITH CERTIFICATES FROM ABROAD

B.Eng. Industrial Engineering vs. B.Eng. Industrial Engineering (workintegrated)

### → B.Eng Industrial Engineering

• Through which application portal do I apply?

Do you have an entrance qualification that is equivalent to a German one?

That is the case if:



- 1. You are a citizen of an EU or EEA country (all member states of the European Union plus Liechtenstein, Iceland and Norway).
- 2. You live in Germany, at least one of your parents is a citizen of an EU or EEA country and works in Germany or has worked in Germany.
- 3. You live in Germany, your spouse or registered partner is a citizen of an EU or EEA country and currently works in Germany.
- 4. You have already completed a degree in Germany.
- 5. You have attended a German school abroad and have obtained a German university entrance qualification there.



- 1. You are a citizen of an EU or EEA country (all member states of the European Union plus Liechtenstein, Iceland and Norway).
- 2. You live in Germany, at least one of your parents is a citizen of an EU or EEA country and works in Germany or has worked in Germany.
- 3. You live in Germany, your spouse or registered partner is a citizen of an EU or EEA country and currently works in Germany.
- 4. You have already completed a degree in Germany.
- 5. You have attended a German school abroad and have obtained a German university entrance qualification there.
  - If at least one of the statements above applies to you, please apply through HSBI's application portal "CAT": <u>https://cat.hsbi.de/</u>.
  - If none of the statements above applies to you, please apply through uni-assist: <u>https://my.uni-assist.de/</u>.



## APPLICATION THROUGH HSBI'S APPLICATION PORTAL "CAT"

1. First, register with "Hochschulstart", as you will receive two numbers after successful registration, which you must enter when applying via the CAT application portal:

I the applicant ID (BID) and

I the applicant authentication number (BAN).

→ Hochschulstart - applicant portal Log In

2. Then you register in the CAT portal, fill out your online application, upload your documents and submit the application

→ <u>https://cat.hsbi.de/</u>.

### **APPLICATION THROUGH HSBI's APPLICATION PORTAL "CAT"**

Trans	slate Page		>
	[		
To:	English (US)		
	English (US) Always translate Germ	an	

Applied Sciences

# If you don't speak German, please adjust your browser settings in order to translate the language into English

Bielefeld    Image: Comparison of Compariso	Hochschule Bielefeld	User	Password
	University of		O Announce
		F	Eorgot your application account access data?

CAT – The Campus Assistant of Bielefeld University of Applied Sciences (HSBI)

#### Welcome to the homepage of the CAT - Campus Assistant

To submit your application or manage your own student data, please log in with your access data at the top right of this page. The following applies:

Persons without HSBI user data (you are or have not yet been enrolled at HSBI):

If you do not yet have access data, please first register via the link "Register now". You will receive user data that is valid for the entire application period. If you have already applied in the previous semester - but have not been enrolled - you must now register again. Your account from the previous semester has been deleted for data protection reasons.

Persons with HSBI user data (you are currently already enrolled at HSBI):

Please log in with your known HSBI user data. If you do not have them or have forgotten them, please contact the IT Service Desk.

Persons with expired HSBI user data (you were already enrolled at HSBI, but are now exmatriculated): Please also register again. In the event of enrolment, your data will then be merged. If you have any questions, please contact the Student Service.



S De

= 4

Contact Student Services Do you need support with applications and studies? You can reach our student service here.



### **APPLICATION VIA UNI-ASSIST**

🕈 uni-assist e.V. 🧿 Help 🔇 Language 🔻

assist	SIGN IN
Search courses of study	
Q Type in search term(s)	
Semester	
Winter Semester 2024/2025 ×	
University	
Please select	*
Federal state	
Please select	×
Type of degree	
Please select	*

(Partial) courses of study

• All • Courses of study • Partial courses of study



# **APPLICATION DOCUMENTS**

- Proof of university entrance qualification (originals and certified translations into German or English),
- If applicable: Bachelor's certificate and transcript of records (originals and certified translations into German or English),
- Recognised English certificate\*,
- ID/Passport copy,
- I CV,
- Additionally for applicants with Chinese, Vietnamese or Indian certificates: APS certificate.



\*B2 level in English is required; the following language certificates are recognised:

- IELTS: score of at least 5.5,
- **I** TOEFL (IBT): score of at least 72,
- TOEFL (PBT): score of at least 543,
- TOEFL (ITP): score of at least 543,
- I Telc B2 certificate,
- UNIcert II,
- Cambridge English Qualification: score of at least 160.
- English natives and applicants with a high-school degree or an equivalent university entrance qualification obtained in an English-speaking country can provide proof of their English language skills with a document provided by their school or university stating that the language of instruction was English.



# B.ENG. INDUSTRIAL ENGINEERING (WORK-INTEGRATED)

As an <u>applicant with certificates issued abroad</u>, you must apply by e-mail. Please send your application documents by e-mail to admission@hsbi.de, attaching the following application documents:

- Proof of university entrance qualification (originals and translations into German or English),
- Recognised language certificate,
- Copy of the cooperation agreement,
- Passport copy,
- CV.
- After you have applied by e-mail, we need three physical signed copies of the cooperation agreement with the cooperation company. Please submit these to HSBI by post or clarify with the company whether it sends us the documents.



# **APPLICATION PERIODS**

B.Eng. Industrial Engineering:

- Uni-assist: 1 May 2024 15 July 2024
- CAT: 1 June 2024 15 July 2024

B.Eng. Industrial Engineering (work-integrated):
 via E-Mail: 1 February 2024 – 15 July 2024



# **TIP: HSBI'S GUIDE FOR INTERNATIONAL STUDENTS**

# HS'Bł



### Guide for International Students



### Contents

- 03 WELCOME!
- 06 International Office
- 07 HSBI
- 08 PREPARATIONS FOR YOUR STAY AT HSBI
- 09 Getting Familiar with German Studies
- 10 Visa or No Visa?
- 11 The REST Regulation
- 12 Health Insurance
- 14 Semester Contribution and Semester Ticket
- 15 Arriving on Campus
- 17 Accommodation
- 19 The BUDDY Programme

#### 20 AFTER ARRIVAL: FRESHERS' WEEKS AND THE FIRST STEPS

- 21 Freshers' Weeks for International Exchange Students
- 22 Other First Steps
- 23 Applying for a Residence Permit
- 24 ON CAMPUS: STUDYING AT HSBI
- 25 General Academic Information
- 26 Courses, Credits and Transcripts
- 28 Service Facilities
- 29 Leisure-Time Activities and University Groups
- 30 Eating and Drinking
- 30 Support Advice

#### 34 LIFE IN GERMANY:

- BIELEFELD, GÜTERSLOH, MINDEN
- 35 Medical Care
- 36 German Etiquette: Du or Sie?
- 36 Living Expenses 37 Work Permit
- Work Permit
- 38 Learning German and Other Langueges
- 39 Facts and Figures40 Bielefeld
- 40 Bielefeld 44 Minden
- 45 Gütersloh

#### 46 APPENDICES

- 48 Checklist: Planning Your Stay in Germany
- 50 Dictionary of German
- Higher Education Terms
- 51 Important Local Addresses
- 52 Useful Weblinks
- 53 Campus Map Bielefeld
- 54 Campus Map Minden
- 55 Campus Map Gütersloh
- 56 Bielefeld Public Transportation Maps
- 59 IMPRINT
- You can download it here: <u>https://www.hsbi.de/en/international-office</u>

hsbi.de



# CONTACT

For questions regarding the degree programmes:

# Faculty of Engineering and Mathematics

- Prof. Dr. Mariam Dopslaf
  - Phone +49 5241.21143-51
  - E-Mail: mariam.dopslaf@hsbi.de
- Dr. Maria Kobert
  - Phone +49 5241.21143-80
  - E-Mail: maria.kobert@hsbi.de

↗ www.hsbi.de/guetersloh

For questions regarding the application and admission process:

### International Office

- Emily Singh
  - Phone: +49.521.106-70459
  - E-Mail: admission@hsbi.de
- Weronika Ludwig
  - Phone: +49.521.106-70797
  - E-Mail: admission@hsbi.de

↗ https://www.hsbi.de/en/internationaloffice



# **CONTACT FOR COMPANIES**

Department for Scientific Further Education, Work-Integrated and Part-Time Studies

- Marcus Miksch (Head of Department)
- Catharina Borgart (Deputy Head of Department)
- Kathrin Stüwe
- Ramona Minnerop
  - praxisintegriertes-studium@hsbi.de
- ↗ https://www.hsbi.de/praxisintegriertes-studium

-1 Hochschule Bielefeld We look forward to welcoming you to HSBI! ③